< 70 dBA

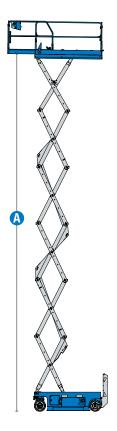
 $< 2.5 \, \text{m/s}^2$ 

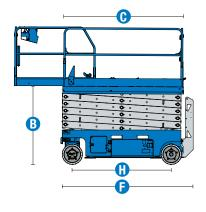
<8ft 2in/s2

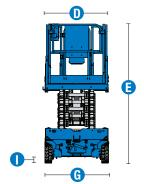
# Genie® GS™-4046

#### **Specifications**

Models	GS-4046 E-Drive		
Measurements	US	Metric	
Working height max indoor <sup>(1)</sup>	45 ft 2 in	13.94 m	
Working height max outdoor <sup>(1)</sup>	29 ft	9.00 m	
Platform height max indoor	39 ft 2 in	11.94 m	
Platform height max outdoor	23 ft	7.01 m	
Platform height - stowed	4ft 9in	1.45 m	
Platform length - outside	7 ft 5 in	2.26 m	
Platform length - outside, extended	10 ft 5 in	3.18 m	
Slide-out platform extension deck - length	3ft	0.91 m	
D Platform width - outside	3 ft 10 in	1.16 m	
Guardrail height	3 ft 7 in	1.10 m	
Toeboard height	6 in	15 cm	
Height - stowed (folding rails)	8 ft 5 in	2.57 m	
Height - stowed (rails lowered)	6ft 6in	1.98 m	
• Length machine - stowed	8 ft 2 in	2.48 m	
• Length machine - stowed, extended	11 ft 6 in	3.51 m	
G Width	3 ft 10 in	1.17 m	
(h) Wheelbase	6ft 1 in	1.85 m	
Ground clearance (center) - pothole guards retracted	5 in	12 cm	
Ground clearance - pothole guards deployed	0.9 in	2.30 cm	
Productivity Max. platform occupancy (in/out)	3/1		
Lift capacity	770 lb	350 kg	
Lift capacity - extension deck extended	250 lb	113 kg	
Max. platform drive height	39 ft 2 in	11.94 m	
Drive speed - stowed	2.0 mph	3.2 km/h	
Drive speed - raised	0.5 mph	0.8 km/h	
Gradeability - stowed <sup>(2)</sup>	2:	5%	
Turning radius - inside/outside	0/7 ft 6 in	0/2.29 m	
Lifting speed - raise/lower	71/41 sec		
Tilt sensor activation (front to back/side to side)	3°/1.5°		
Tires - solid non-marking	15×5in	38×13 cm	
Power			
Power	24V DC (4×12V 300Ah)		
Hydraulic tank capacity (E-Drive)	4.9 gal	18.5 L	
Weight <sup>(3)</sup> and Floor Loading <sup>(4)</sup> Weight	6,871 lb	3,117 kg	
Tire load max.	2,735 lb	1,241 kg	
Tire contact pressure	2,73310 170.3 psi	1,241 kg	
Occupied floor pressure	275 psf	13.17 kPa	
asseption troubles	2.0 poi	10111 M W	
Sound and Vibration Levels			
Sound Pressure level (ground workstation)	< 70	) dBA	







<sup>(4)</sup> Floor loading information is approximate and may vary depending on options and machine configurations. It should be used only with adequate safety factors.



Sound Pressure level (platform workstation)

Vibrations

<sup>(1)</sup> The metric equivalent of working height adds 2 m to platform height. US adds 6 ft to platform height.

<sup>(2)</sup> Gradeability applies to driving on slopes and may vary depending on options and machine configurations. See operator's manual for details regarding slope ratings.(3) Weight refers to standard configuration and may vary depending on options and/or country standards.

**Electric Slab Scissor Lifts** ANSI A92.20, CSA B354.6

# Genie® GS™-4046

### **SKU:** Standard Model

• GS4046E1AE0002: GS-4046, E-Drive

\* Build to Order

0p	tion availability	S	S+	Bt0
Power	Standard FLA flooded lead acid batteries	V	V	V
	Drive cut-out while charging		0	0
	Power Inverter			0
	Rear recessed charger receptacle	V	V	V
Platform	Folding rails, Full-height swing gate	V	V	V
	Slide out extension deck	V	V	V
	Air line to platform			0
	Automotive-style horn			0
	AC power to platform	V	V	V
	Descent, tilt and motion alarm	V	V	V
	Diamond plate platform deck	V	V	V
	Dual LED flashing beacons	V	V	V
	Electric horn	1	V	V
	Lanyard attachment points	V	~	V
	Platform control guard (PCON)	V	V	V
	Platform load sense system	V	V	V
	Proportional drive and lift	V	V	V
	SmartLink dual zone control system	<b>v</b>	V	V
Chassis	Lift Connect Telematics		0	0
	Lift Connect with Access Manager upgrade			0
	Lift Guard White Noise Alarm			0
	Lift Tools Spill Guard (E-Drive)			0
	Auxiliary platform lowering	V	V	V
	Driveable at full height	V	V	V
	Dual front wheel sealed AC electric drive motors (E-Drive)	V	V	V
	Dual wheel multi-disc brakes	V	V	V
	Electric brake release (E-Drive)	V	V	V
	On board diagnostic system with battery charge indicator	V	V	V
	Pothole protection	V	V	V
	Side and rear fork pockets	V	V	V
	Solid non-marking tires	~	V	V
	Tech Pro Link connector	~	V	V
	Tie-down and lifting points	V	V	V

S Standard S+ Standard + ■ Bt0 Build to Order Standard Features **Options** 







Indoor & Outdoor Use Side Forklift Pockets

E-Drive



#### Genie Genuine Accessories(1)

- Lift Tools Productivity Tools
- Lift Connect Telematics
- Tech Pro Link Handheld Device
- (1) More accessories available from Genie Genuine Parts.

Product specifications are subject to change without notice or obligation. Photographs and/or drawings herein are for illustrative purposes only. Refer to the appropriate Operator's Manual for instructions on proper equipment use. Failure to follow instructions in the Operator's Manual may result in serious injury or death. The only warranty applicable to our equipment is the standard written warranty applicable to the particular product and sale and we make no other warranty, express or implied. Products and services listed may be trademarks, service marks or trade names of Terex Corporation and/or their subsidiaries in the USA and many other countries. Terex, Genie, Quality By Design, Xtra Capacity, Lift Power, Lift Guard, Lift Tools, Lift Connect and Tech Pro Link are registered trademarks of Terex Corporation or its subsidiaries.

